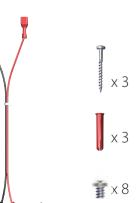
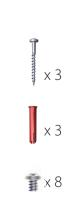
soporte@paxton-access.com

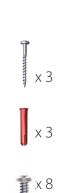


Hillian Hillian













+44 (0)1273 811011

S paxton.support

support@paxton.co.uk





S paxton.benelux.support



+52 55 5351 3667

S paxton.soporte







susapaxton.support

877.438.7298





supportUS@paxton-access.com

support@paxtonaccess.fr

S paxton.support

+57 1508 8198

S paxton.soporte





+49 (0) 251 2080 6900

verkauf@paxton-gmbh.de













+31 (0)76 3333 999









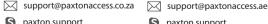








support@paxton-benelux.com



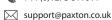












































EE010-SNI

for future reference. The following warnings and instructions MUST be adhered to. Read the instructions before installing and powering the equipment. Keep the instructions in a safe place

Safety instructions for model 010-803-US & 010-304-US

There are no user serviceable parts within the PSU unit. INSTALLATION - Only qualified and trained personnel, familiar with this type of product and who fully understand these instructions should install, connect or test this equipment.

- The equipment is intended for indoor use only in dry locations. This is a Class A product. In a domestic environment this product may cause radio interference in which case the

user may be required to take adequate measures.

-The installation must meet National Wiring Regulations and IEC62368-1 standards.

SAFETY WARNING

RISK OF EXPLOSION IF BATTERY IS REPLACED BY AN INCORRECT TYPE.

DISPOSE OF USED BATTERIES ACCORDING TO THE INSTRUCTIONS.





